

15th October, 2024

### National Stock Exchange of India Limited

Exchange Plaza, 5th Floor, Plot No. C/1, G Block, Bandra Kurla Complex, Bandra (East), Mumbai - 400 051 Fax: 022-26598237/38 **BSE Limited** 

Corporate Relationship Department 1<sup>st</sup> Floor, New Trading Ring, PJ Towers, Dalal Street, Fort, Mumbai - 400 001 Fax: 022-22723121/1278

Company Code: PVRINOX/532689

### Sub: Second Quarter and Half Year for FY 25 - Investor Presentation

Dear Sir / Madam,

Please find attached presentation on Investor update for 2<sup>nd</sup> quarter and half year ended on September 30, 2024 for the financial year 2024-25.

This is for your information and records.

Thanking You.

Yours faithfully,

For PVR INOX Limited

Ajay Kumar Bijli Managing Director

Encl: A/a



OCTOBER 15th, 2024

## PVRINOX INVESTOR UPDATE Q2 & H1 FY'25

### Disclaimer



This presentation has been prepared for general information purposes in respect of PVR INOX Limited ("Company") together with its subsidiaries and joint venture (together, with the "Company", the "Group") only, without regard to any specific objectives, suitability, financial situations and needs of any particular person and does not constitute any recommendation or form part of any offer or invitation, directly or indirectly, in any manner, or inducement to sell or issue, or any solicitation of any offer to purchase or subscribe for, any securities of the Company in any jurisdiction, nor shall it or any part of it or the fact of its distribution form the basis of, or be relied on in connection with, any contract or commitment therefor. This presentation does not solicit any action based on the material contained herein. Nothing in this presentation is intended by the Group to be construed as legal, accounting or tax advice.

This presentation has not been approved and will not or may not be reviewed or approved by any statutory or regulatory authority in India or by any Stock Exchange in India.

This presentation contains certain forward-looking statements relating to the business, financial performance, strategy and results of the Group and/ or the industry in which it operates. Forward-looking statements are statements concerning future circumstances and results, and any other statements that are not historical facts, sometimes identified by the words including, without limitation "believes", "expects", "predicts", "intends", "projects", "plans", "estimates", "aims", "foresees", "anticipates", "targets", and similar expressions. The forward-looking statements, including those cited from third party sources, contained in this presentation are based on numerous assumptions and are uncertain and subject to risks. A multitude of factors including, but not limited to, changes in demand, competition and technology, can cause actual events, performance or results to differ significantly from any anticipated development. Neither the Group nor its affiliates or advisors or representatives nor any of its or their parent or subsidiary undertakings or any such person's officers or employees guarantees that the assumptions underlying such forward-looking statements are free from errors nor does either accept any responsibility for the future accuracy of the forward-looking statements contained in this presentation or the actual occurrence of the forecasted developments. Forward-looking statements speak only as of the date of this presentation and are not guarantees of future performance. As a result, the Group expressly disclaims any obligation or undertaking to release any update or revisions to any forward-looking statements in this presentation as a result of any change in expectations or any change in events, conditions, assumptions or circumstances on which these forward-looking statements are based. Given these uncertainties and other factors, viewers of this presentation are cautioned not to place undue reliance on these forward-looking statements. Certain numbers in these presentations and materials have

The information contained in these presentations and materials are only current as of the dates specified herein and have not been independently verified. None of the Group, its directors, promoters or affiliates, nor any of its or their respective employees, advisers or representatives or any other person accepts any responsibility or liability whatsoever, whether arising in tort, contract or otherwise, for any errors, omissions or inaccuracies in such information or opinions or for any loss, cost or damage suffered or incurred howsoever arising, directly or indirectly, from any use of this presentation or its contents or otherwise in connection with this presentation, and makes no representation or warranty, express or implied, for the contents of this presentation including its accuracy, fairness, completeness or verification or for any other statement made or purported to be made by any of them, or on behalf of them, and nothing in this presentation or at this presentation shall be relied upon as a promise or representation in this respect, whether as to the past or the future. Past performance is not a guide for future performance. The information contained in this presentation is current, and if not stated otherwise, made as of the date of this presentation. The Group undertakes no obligation to update or revise any information in this presentation as a result of new information, future events or otherwise. Any person/ party intending to provide finance/ invest in the shares/ businesses of the Group shall do so after seeking their own professional advice and after carrying out their own due diligence procedure to ensure that they are making an informed decision.

### Disclaimer



This presentation is not a prospectus, a statement in lieu of a prospectus, an offering circular, an advertisement or an offer document under the Companies Act, 2013, as amended, the Securities and Exchange Board of India (Issue of Capital and Disclosure Requirements) Regulations, 2018, as amended, or any other applicable law in India.

This presentation is strictly confidential and may not be copied or disseminated, reproduced, re-circulated, re-distributed, published or advertised in any media, website or otherwise, in whole or in part, and in any manner or for any purpose. Any unauthorized use, disclosure or public dissemination of information contained herein is prohibited. No person is authorized to give any information or to make any representation not contained in or inconsistent with this presentation and if given or made, such information or representation must not be relied upon as having been authorized by any person. Failure to comply with this restriction may constitute a violation of the applicable securities laws. Accordingly, any persons in possession of the aforesaid should inform themselves about and observe any such restrictions. By reviewing this presentation, you agree to be bound by the foregoing limitations. You may not repackage or sell the presentation. Information contained in a presentation hosted or promoted by the Group is provided "as is" without warranty of any kind, either expressed or implied, including any warranty of fitness for a particular purpose.

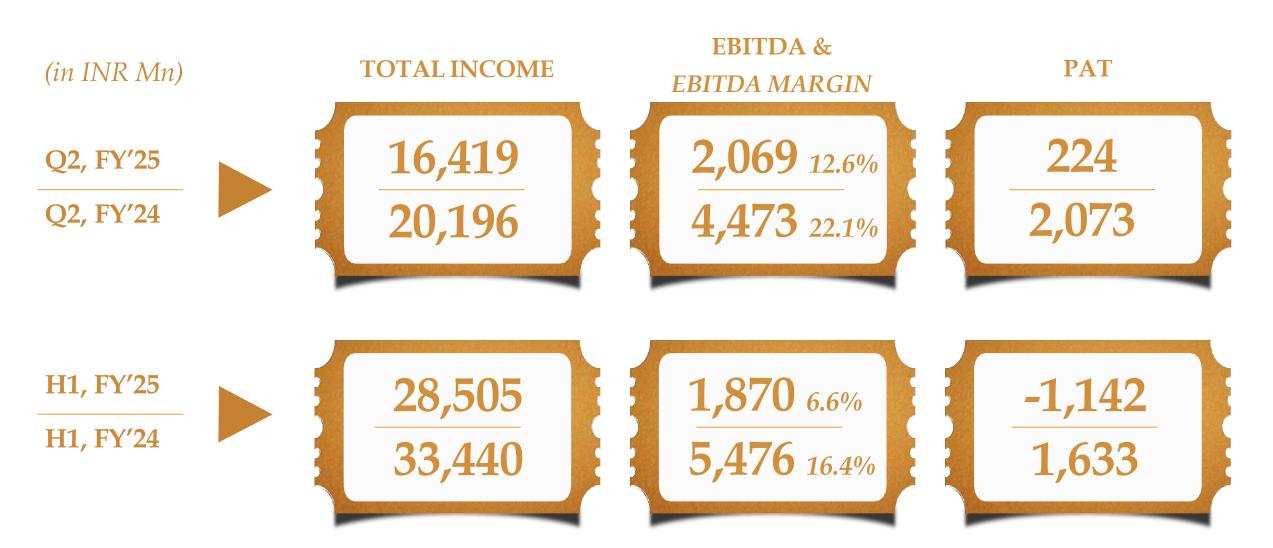
By accessing this presentation, you accept this disclaimer and any claims arising out of or in connection with this presentation shall be governed by the laws of India and only the courts in Gurugram, India, and no other courts shall have jurisdiction over the same.



Particulars	Slide No.
Key Highlights	5
Box Office Update	7
Result Summary	11
Growth Update	17
Content Pipeline	19

### **Key Financial Highlights**





### **Key Operating Highlights**





### Strong QoQ Bounceback in Box Office Collections





**DEADPOOL & WOLVERINE** 

863 | 1,601

**DESPICABLE ME 4** 

147 | 214

IT ENDS WITH US

101 | 135

Q1 FY'25


Q2 FY'25


### Adding Another 'Superstar' to our line up - 'Re-releases'



### Top 3 Re-releases







PVR\*INOX



Film Festivals / Curated Shows

Tumbbad (Hindi)

190 | 378

Rockstar (Hindi)

94 | 105

PVR INOX GBOC | India GBOC (INR Mn)

### Laila Majnu (Hindi)

**77 | 95** 

- **Strong performance:** Re-released films contributed ~6% of Q2 admissions
- **Offers additional consumer choice:** Good Quality content is the key driver of cinema attendance.

### Reaffirms the strong appetite of Indian audiences for cinematic experiences

### Bollywood Box Office gains momentum with 'Stree 2'...



## Highest Grossing Hindi Movie of all time



STREE 2

### ...with a strong line up ahead



**SINGHAM AGAIN** 



**CHAAVA** 



**BHOOL BHULAIYA 3** 



**SKY FORCE** 



**BABY JOHN** 



**SIKANDAR** 

### Robust content line up for Regional and Hollywood





**PUSHPA 2** (Multilingual release – Telugu, Hindi, Tamil, Kannada, Malayalam)



**KANGUVA** (Multilingual)



GAME CHANGER (Telugu)



VIDUTHALAI PART 2 (Tamil)



**VENOM: THE LAST DANCE** 



**GLADIATOR 2** 



**MUFASA: THE LION KING** 

### Result Summary (Consolidated) - Q2, FY'25 vs Q2, FY'24



	Q2, FY′25			Q2, FY′24	
Reported	Ind-AS 116 Impact	Ind-AS 116 Adjusted	Reported	Ind-AS 116 Impact	Ind-AS 116 Adjusted
16,639	220	16,419	20,237	41	20,196
11,428	-2,922	14,350	12,931	-2,792	15,723
5,211	3,142	2,069	7,306	2,833	4,473
31.3%		12.6%	36.1%		22.1%
3,294	2,028	1,266	3,086	1,866	1,220
1,917	1,114	803	4,220	967	3,253
2,064	1,575	489	2,003	1,517	486
-147	-461	314	2,217	-550	2,767
-26	-116	90	555	-138	693
-121	-345	224	1,662	-411	2,073
-0.7%		1.4%	8.2%		10.3%
-1.2		2.2	17.0		21.2
-1.2		2.2	16.9		21.1
	16,639 11,428 5,211 31.3% 3,294 1,917 2,064 -147 -26 -121 -0.7% -1.2	Reported       Ind-AS 116 Impact         16,639       220         11,428       -2,922         5,211       3,142         31.3%       3,294         2,028       1,917         1,114       2,064         1,575         -147       -461         -26       -116         -121       -345         -0.7%       -1.2	Reported         Ind-AS 116 Impact         Ind-AS 116 Adjusted           16,639         220         16,419           11,428         -2,922         14,350           5,211         3,142         2,069           31.3%         12.6%           3,294         2,028         1,266           1,917         1,114         803           2,064         1,575         489           -147         -461         314           -26         -116         90           -121         -345         224           -0.7%         1.4%           -1.2         2.2	Reported         Ind-AS 116 Impact         Ind-AS 116 Adjusted         Reported           16,639         220         16,419         20,237           11,428         -2,922         14,350         12,931           5,211         3,142         2,069         7,306           31.3%         12.6%         36.1%           3,294         2,028         1,266         3,086           1,917         1,114         803         4,220           2,064         1,575         489         2,003           -147         -461         314         2,217           -26         -116         90         555           -121         -345         224         1,662           -0.7%         1.4%         8.2%           -1.2         2.2         17.0	Reported         Ind-AS 116 Impact         Ind-AS 116 Adjusted         Reported         Ind-AS 116 Impact           16,639         220         16,419         20,237         41           11,428         -2,922         14,350         12,931         -2,792           5,211         3,142         2,069         7,306         2,833           31.3%         12.6%         36.1%         36.1%           3,294         2,028         1,266         3,086         1,866           1,917         1,114         803         4,220         967           2,064         1,575         489         2,003         1,517           -147         -461         314         2,217         -550           -26         -116         90         555         -138           -121         -345         224         1,662         -411           -0.7%         1.4%         8,2%           -1.2         2.2         17.0

### Result Summary (Consolidated) - H1, FY'25 vs H1, FY'24



		H1, FY′25			H1, FY′24	
Particulars (INR Mn)	Reported	Ind-AS 116 Impact	Ind-AS 116 Adjusted	Reported	Ind-AS 116 Impact	Ind-AS 116 Adjusted
Total Income	28,833	328	28,505	33,535	95	33,440
Expenses	20,820	-5,815	26,635	22,455	-5,509	27,964
EBITDA	8,013	6,143	1,870	11,080	5,604	5,476
EBITDA Margin	27.8%		6.6%	33.0%		16.4%
Depreciation & Amortization	6,436	4,006	2,430	5,994	3,663	2,331
EBIT	1,577	2,137	-560	5,086	1,941	3,145
Finance Costs	4,105	3,165	940	3,948	2,998	950
PBT	-2,528	-1,028	-1,500	1,138	-1,057	2,195
Corporate Tax	-617	-259	-358	296	-266	562
PAT	-1,911	-769	-1,142	842	-791	1,633
PAT Margin	<b>-6.6</b> %		<b>-4.0</b> %	2.5%		4.9%
EPS - Basic (INR)	-19.4		-11.6	8.6		16.8
EPS - Diluted (INR)	-19.4		-11.6	8.6		16.6

### **Key Operating Numbers**



Particulars	Units	Q2, FY'25	Q2	2, FY'24	H1, FY'25	H1	., FY'24
Operating Numbers		Reported (A)	Reported (B)	YoY Change (%) (A / B-1)	Reported (A)	Reported (B)	YoY Change (%) (A / B-1)
Cinema Count (at the end of period)	(1)	356	360	-1%	356	360	-1%
Screen Count (at the end of period) (1	)	1,745	1,708	2%	1,745	1,708	2%
Weighted Average Screens (2)		1,708	1,666	2%	1,705	1,656	3%
Admits	Mns	38.8	48.4	-19.9%	69.2	82.3	-16.0%
Occupancy	%	25.7%	32.3%	-661 bps	23.0%	27.3%	-431 bps
Avg. Ticket Price (ATP)	INR	257	276	-6.7%	247	264	-6.1%
F&B Spend per Head (SPH)	INR	136	136	-0.1%	135	134	1.1%

<sup>(1)</sup> Includes 42 management screens across 12 cinemas which are managed under a 'Management fee' model. The above table excludes Operating KPIs of management properties

<sup>(2)</sup> Weighted average screens has been calculated basis the actual no. of days of operations of each cinema during the period, excluding 42 management screens across 12 cinemas

### **Revenue Analysis**



Particulars (INR Mn)
Weighted Average Screens (1)
<u>Financials</u>
Sale of Movie Tickets
Sale of Food & Beverages
Advertisement Income
Convenience Fees
Other Operating Income
Other Income
Total Income

Q2, FY′25	Q2, FY′24				
1,708	1,666	2%			
Reported (A)	Reported (B)	YoY Change (%) (A / B-1)			
8,376	11,193	-25.2%			
5,232	6,412	-18.4%			
1,093	1,176	-7.1%			
650	685	-5.1%			
870	533	63.2%			
198	197	0.7%			
16,419	20,196	-18.7%			

H1, FY′25	H1, FY′24				
1,705	1,656	3%			
Reported (A)	Reported (B)	YoY Change (%) (A / B-1)			
14,311	18,138	-21.1%			
9,250	10,689	-13.5%			
2,027	2,069	-2.0%			
1,088	1,217	-10.6%			
1,452	935	55.3%			
377	392	-3.7%			
28,505	33,440	-14.8%			

<sup>(1)</sup> Weighted average screens has been calculated basis the actual no. of days of operations of each cinema during the period, excluding 42 management screens across 12 cinemas

<sup>(2)</sup> Increase in Other operating income is due to increase on account of 'Income from Film Distribution from INR 358 mn in Q2 FY'24 to INR 603 mn in Q2 FY'25 for distributing Stree 2.

### **Expense Analysis**



Particulars (INR Mn)
Weighted Average Screens (1)
Variable Cost
FHC (%)
COGS (%)
Fixed Cost
Rent
CAM
Personnel
Electricity & Water / Utilities
Other Expenses ex Movie Dist., Print
Total Fixed Expenses ex Movie Dist.
Movie Dist., Print charges (2)
Total Fixed Expenses incl. Movie Dist.

Q2, FY′25	Q2, FY′24			
1,708	1,666	2%		
Reported (A)	Reported (B)	YoY Change (%) (A / B-1)		
44.9%	46.4%	-146 bps		
25.0%	23.7%	130 bps		
3,128	3,129	0.0%		
909	836	8.7%		
1,773	1,679	5.6%		
1,092	1,117	-2.2%		
1,884	1,907	-1.2%		
8,786	8,668	1.4%		
977	557	75.4%		
9,763	9,225	5.8%		

H1, FY′25	H1, FY′24				
1,705	1,656	3%			
Reported (A)	Reported (B)	YoY Change (%) (A / B-1)			
44.4%	46.1%	-167 bps			
24.8%	24.1%	70 bps			
6,157	5,930	3.8%			
1,800	1,631	10.4%			
3,416	3,238	5.5%			
2,158	2,175	-0.8%			
3,663	3,541	3.4%			
17,194	16,515	4.1%			
1,398	900	55.3%			
18,592	17,415	6.8%			

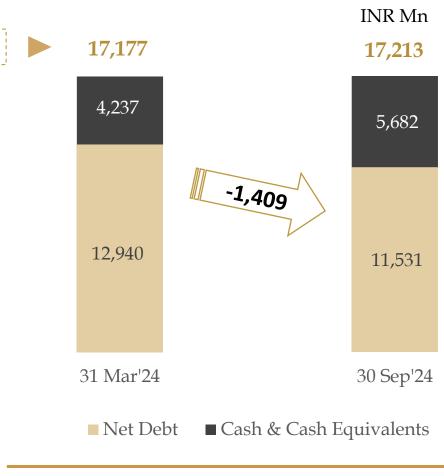
<sup>(1)</sup> Weighted average screens has been calculated basis the actual no. of days of operations of each cinema during the period, excluding 42 management screens across 12 cinemas

<sup>(2)</sup> Expenses relating to Distribution of movies

### **Balance Sheet**



	Consolidated		
Particulars (INR Mn)	September 30, 2024	March 31, 2024	
Total Shareholder funds	71,401	73,232	
Equity Share Capital	982	981	
Other Equity	70,399	72,254	
Non-Controlling Interest	20	-3	
Total Debt	17,213	17,177	
Long Term Borrowings	10,595	10,474	
Short Term Borrowings	6,618	6,703	
Lease Liability	66,087	65,858	
Other Non Current Liabilities	1,526	930	
<b>Total Sources of Funds</b>	1,56,227	1,57,197	
Net Fixed Assets Incl. CWIP	34,042	34,897	
Goodwill	57,431	57,431	
Right of Use assets (ROU)	54,098	54,917	
Other Non Current Assets	11,889	11,010	
Cash & Cash Equivalents <sup>(1)</sup>	5,682	4,237	
Current Assets	5,380	5,712	
Less: Current Liabilities	12,295	11,007	
Net Current Assets	-6,915	-5,295	
<b>Total Assets</b>	1,56,227	1,57,197	



Reduced Net Debt by INR 1,409 mn in H1 FY'25

Gross Debt

<sup>(1)</sup> Includes Investments, Other Bank balances and Bank deposits (under 'Other Financials Assets')

### **Screen Growth Update**



1	١.	1	
l	,	J	

#	Cinemas Opened	<b>Opening Date</b>	Screens
1.	PVR Forum Mall, Kochi	10-Apr-24	9
2.	INOX Phoenix Market City, Bengaluru (Mall of Asia)	11-Apr-24	14
3.	PVR KOPA, Koregaon Park, Pune	8-May-24	7
4.	PVR Ambience Gurgaon (Experience Zone) <sup>(1)</sup>	9-May-24	4
5.	INOX Urban Square Udaipur	30-May-24	6
6.	PVR Machlipatnam, Andhra Pradesh	31-May-24	3
7.	PVR LIDO Mumbai	31-May-24	3
8.	INOX Prism, Hyderabad	27-Jun-24	4
	New Screens Opened in Q1		50

<sup>(1) 4</sup> screens were added to our existing cinema in Ambience Mall, Gurgaon

Q2

#	Cinemas Opened	<b>Opening Date</b>	Screens
9.	PVR Palladium, Ahmedabad	1-Aug-24	9
10.	PVR PP Mall, Mohali	6-Sep-24	7
	New Screens Opened in Q2 (2)		16

<sup>(2)</sup> PVR Alveal Coimbatore (5 screens) was opened on 2<sup>nd</sup> October (Q3 FY'25)

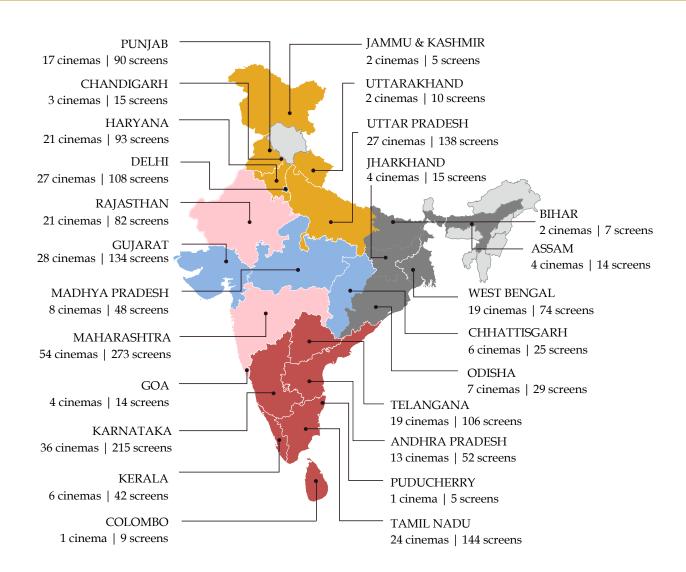
### **YTD FY'25**

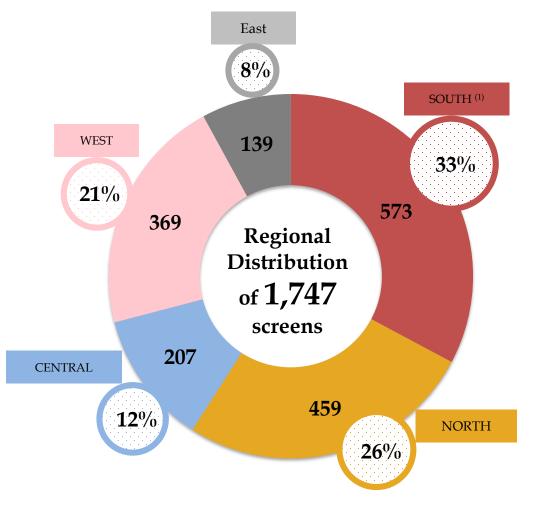


Expect to open 110-120 new screens in FY'25. Net screen addition of ~50 screens

### Diversified Screen Network of 1,747 Screens across 111 Cities







Note: Includes 12 Management Properties with 42 screens Map not to scale, Screen Portfolio as on date



# CONTENT LINEUP





### BOUGAINVILLEA

CAST FAHADH FAASIL, KUNCHACKO BOBAN

DIRECTOR AMAL NEERAD

MALAYALAM

17<sup>™</sup> OCT'2024



#### SMILE 2

CAST NAOMI SCOTT, ROSEMARIE DEWITT, KYLE GALLNER, LUKAS GAGE

DIRECTOR PARKER FINN

**ENGLISH** 

18<sup>™</sup> OCT'2024



### THE WILD ROBOT

CAST LUPITA NYONG'O, PEDRO PASCAL, KIT CONNOR

DIRECTOR CHRIS SANDERS

ENGLISH

18<sup>™</sup> OCT'2024



### TABAAH

CAST PARMISH VERMA, WAMIQA GABBI

DIRECTOR PARMISH VERMA

**PUNJABI** 

18<sup>™</sup> OCT'2024



#### VENOM: THE LAST DANCE -IMAX

CAST TOM HARDY

DIRECTOR KELLY MARCEL

**ENGLISH** 

25TH OCT'2024



### **LUCKY BASKHAR**

CAST

DULQUER SALMAAN, MAGANTI SRINATH, MEENAAKSHI CHAUDHARY

DIRECTOR VENKY ATLURI

MALAYALAM, TELUGU, TAMIL, HINDI

31st OCT'2024



### BHOOL BHULAIYAA 3

CAST KARTIK ARY

KARTIK ARYAN, VIDYA BALAN, TRIPTI DIMRI

DIRECTOR ANEES BAZMEE

HINDI

1<sup>ST</sup> NOV'2024



#### SINGHAM AGAIN

CAST AJAY DEVGN, KAREENA KAPOOR KHAN, RANVEER SINGH

DIRECTOR ROHIT SHETTY

HINDI

1<sup>ST</sup> NOV'2024

The latest content lineup can also be accessed at: https://www.pvrcinemas.com/coming-soon-movie-calender





### **KANGUVA**

CAST SURIYA, BOBBY DEOL, DISHA PATANI

DIRECTOR SIVA

TAMIL, TELUGU, HINDI, KANNADA, MALAYALAM

14TH NOV'2024




### GLADIATOR 2 -IMAX, ICE

CAST
PAUL MESCAL,
DENZEL
WASHINGTON,
CONNIE NIELSEN,
DEREK JACOBI

DIRECTOR RIDLEY SCOTT

**ENGLISH** 

15TH NOV'2024



### THE SABARMATI REPORT

CAST VIKRANT MASSEY, RAASHI KHANNA, RIDHI DOGRA

DIRECTOR RANJAN CHANDEL

HINDI

15TH NOV'2024



#### **DHADAK 2**

CAST SIDDHANT CHATURVEDI, TRIPTI DIMRI

DIRECTOR SHAZIA IQBAL

HINDI

22ND NOV'2024



### MOANA 2

CAST DWAYNE JOHNSON

DIRECTOR THOMAS KAIL

**ENGLISH** 

29TH NOV'2024



#### PUSHPA 2: THE RULE

CAST ALLU ARJUN, RASHMIKA MANDANNA

DIRECTOR SUKUMAR

TELUGU, HINDI, TAMIL, KANNADA, MALAYALAM

6<sup>™</sup> DEC'2024



### LORD OF THE RINGS: THE WAR OF ROHIRRIM-IMAX, ICE

CAST BRIAN COX, MIRANDA OTTO

DIRECTOR KENJI KAMIYAMA

**ENGLISH** 

13TH DEC'2024



### KRAVEN THE HUNTER

CAST AARON TAYLOR -JOHNSON, ARIANA DEBOSE, RUSSELL CROWE

DIRECTOR J.C CHANDOR

ENGLISH, HINDI, TAMIL, TELUGU

13TH DEC'2024

The latest content lineup can also be accessed at: <a href="https://www.pvrcinemas.com/coming-soon-movie-calender">https://www.pvrcinemas.com/coming-soon-movie-calender</a>





### **MUFASA: THE LION KING** - IMAX, ICE

CAST

SETH ROGEN, BILLY EICHNER, KELVIN HARRISON JR

DIRECTOR BARRY JENKINS

**ENGLISH** 

20<sup>™</sup> DEC'2024



### **VIDUTHALAI** PART 2

CAST VIJAY SETHUPATHI, SOORI.

BHAVANI SRE DIRECTOR

TAMIL

20TH DEC'2024



#### **BABY JOHN**

CAST

VARUN DHAWAN, KEERTHY SURESH, WAMIQA GABBI

DIRECTOR KALEES

HINDI

25TH DEC'2024



#### **GAME CHANGER**

CAST

RAM CHARAN, KIARA ADVANI, SAMUTHIRAKANI

DIRECTOR

SHANKAR SHANMGHAM

TELUGU

10TH JAN'2025



### **DEN OF THIEVES** 2: PANTERA

CAST

GERARD BUTLER, O'SHEA JACKSON JR. 50 CENT

DIRECTOR

CHRISTIAN **GUDEGAST** 

**ENGLISH** 

10TH JAN'2025



### **VISHWAMBHARA**


CAST

CHIRANJEEVI. TRISHA

DIRECTOR MALLIDI VASSISTHA

**TELUGU** 

10TH JAN'2025



### **LAHORE 1947**


CAST

SUNNY DEOL, PREITY ZINTA. ALI FAZAL

DIRECTOR RAJKUMAR SANTOSHI

HINDI

24TH JAN'2025



#### **FLIGHT RISK**

CAST

MARK WAHLBERG. TOPHER GRACE, MICHELLE DOCKERY

DIRECTOR MEL GIBSON

**ENGLISH** 

24TH JAN'2025

The latest content lineup can also be accessed at: https://www.pvrcinemas.com/coming-soon-movie-calender





#### **SKY FORCE**

#### CAST

AKSHAY KUMAR, VEER PAHARIYA

#### DIRECTOR

SANDEEP KEWLANI, ABHISHEK ANIL KAPUR

HINDI

24TH JAN'2025



#### CAPTAIN AMERICA: **BRAVE NEW** WORLD

#### CAST HARRISON FORD.

TIM BLAKE NELSON

DIRECTOR JULIUS ONAH

**ENGLISH** 

14TH FEB'2025



#### DEVA

### CAST

SHAHID KAPOOR. POOJA HEGDE

DIRECTOR ROSSHAN ANDRREWS

HINDI



#### RAID 2

### CAST

AJAY DEVGN, VAANI KAPOOR

DIRECTOR RAJKUMAR GUPTA

HINDI

21st FEB'2025



### **NIKAA ZAILDAR 4**


### CAST

AMMY VIRK. SONAM BAJWA

DIRECTOR SIMERJIT SINGH

PUNJABI

7TH MAR'2025



### SIKANDAR


### CAST

SALMAN KHAN, RASHMIKA MANDANNA

DIRECTOR A R MURUGADOSS

HINDI

28TH MAR'2025



#### HARI HARI VEERA MALLU PART 1 -**SWORD AND** SPIRIT

14TH FEB'2025

#### CAST

PAWAN KALYAN, BOBBY DEOL, NIDDHI AGERWAL

#### DIRECTOR KRISH JAGARLAMUDI,

A.M. JYOTHI KRISHNA

TELUGU

28TH MAR'2025



#### **VD 12**

#### CAST

VIJAY DEVERAKONDA, RUKMINI VASANTH, BHAGYASHRI BORSE

DIRECTOR **GOWTAM TINNANURI** 

TELUGU

28TH MAR'2025

The latest content lineup can also be accessed at: https://www.pvrcinemas.com/coming-soon-movie-calender

